


VogIFalt-Fix®



Precise edges almost automatically

Position moldings easy, quick and exact



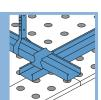
Clean, exact and equal corner connection of the panel edges in covers and form components of plasterboard are a special challenge for the installation. Under common site conditions, this work step is almost like a piece of art.

The effort that needs to be taken for perfect results is either very large – or very small with VoglFalt-Fix®. Form components with VoglFalt-Fix® are milled so clever that the stable paper cover of the plasterboard remains undamaged. The lastingly stable connection is

performed with a pre-integrated double sided adhesive VoglFalt-Fix® strip. The installation at the construction site is then no longer challenging but rather very simple and applicable with a few steps.

Systematic Security:

The Vogl Suspension System assures absolute plain installation



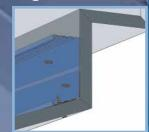
VoglFalt-Fix®

Ne plus ultra for simple installation

The modern method to apply moldings:

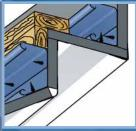
- Space saving, economical transport due to flat delivery for economic construction site handling
- Significantly reduces time consumption and costs for stepped form components and coverings
- The VoglFalt-Fix® strip immediately provides strongest and lasting adhesive strength
- Used as a corner angle even after bonding bonding the flexible fold can be adjusted by +/- 1°
- Precise pre-fabrication and simple installation without time consuming finishing work provide maximum application and result reliability
- Rational processing on perforated ceiling panels easily realized

VoglFalt-Fix®



- The corner connections are quickly realized including clean edges
- No need for a
 complicated
 substructure behind
 the edge
- Enormous time
 saving and absolutely
 clean working at the
 construction site

Conventional corner formation




- Single components require elaborate substructures for forming
- Time consuming screwing for acquiring the corner and edge formation
- Edge formations must be finished and sanded several times

VoglFalt-Fix® - an inseparable connection - can't be done easier or quicker



Remove covering from VoglFalt-Fix® strip



Fold the sides of the component in the final position



Lightly press the compon edges after reaching the final position



System demonstration: Perfect edge formation with minimal effort





Please see our multi-function onlines support for brochures, newsletters, design details, specifications and installation manuals, all availabe as animated PDF documents.

More at: www.vogl-deckensysteme.com

Fax response + 49 (0) 9104 - 825 - 250

	I would like to know more and am requesting information concerning: I have a specific project. A Vogl ceiling specialist should contact me to schedule an appointment.	VoglJoint Vogl Frieze Tape Set VoglFalt-Fix® Vogl Floating Ceilings Vogl Color Panel Vogl Adsorber Panel Vogl3D-Design VoglToptec®Color VoglToptec®Acoustic		VoglToptec®Ultracoustic Vogl Double Layer Fleece Vogl Stretch Ceilings Vogl Suspension Systems Vogl Joint Compound Vogl Ceiling Tiles Vogl Access Panels VoglThermotop®Climate Ceiling VoglModu®QuadRound	gs	
	Name Company Street City, zip code Telephone Telefax				٦	
	E-Mail				_	

Vogl Deckensysteme GmbH

Industriestrasse 10 \cdot 91448 Emskirchen Telephone +49 (0) 9104 - 825 - 0 \cdot Telefax +49 (0) 9104 - 825 - 250 info@vogl-deckensysteme.de \cdot www.vogl-deckensysteme.de

